

ALLELOPATHIC POTENTIAL OF HORSE PURSLANE (*TRIANTHEMA PORTULACASTRUM* L.) ON GROWTHAND DEVELOPMENT OF GREEN GRAM (*VIGNA RADIATA* L.)

S. Rathika* and T. Ramesh

Department of Agronomy, Anbil Dharmalingam Agricultural College and Research Institute, Tamil Nadu Agricultural University, Tiruchirapalli-620 027 (Tamil Nadu) India.

Abstract

A pot culture experiment was conducted at Anbil Dharmalingam Agricultural College and Research Institute, Tiruchirapalli to evaluate the allelopathic potential of *Trianthema portulacastrum* L. on growth and development of green gram. The experiments were laid out in Completely Randomized Design (CRD) with six treatments and four replications. The treatment comprised of different concentrations of *Trianthema portulacastrum* both in whole plant and whole plant extract *viz.*, 1, 2, 3, 4 and 5% and control (no *Trianthema portulacastrum* whole plant and whole plant extract). The whole plant extract of *T. portulacastrum* significantly affected the germination and seedling growth of green gram. The minimum germination percentage was observed 4 and 5% *T. portulacastrum*. However, maximum germination percentage was observed in control. There was continuous decline in germination percentage with increasing concentration of *T. portulacastrum* whole plant and whole plant extracts significantly inhibited the root length, shoot length, seedling length and SVI of green gram.

Key words : Allelopathy, Trianthema portulacastrum, green gram, germination, seedling length, SVI.

Introduction

The phenomenon of allelopathy, thereby a plant species chemically interferes with the germination, growth or development of other plant species due to release of chemicals. These chemicals are called allelochemical. Allelochemicals is derived from plant parts by leaching, root exudation, volatilization, residue decomposition and other processes in both natural and agricultural systems (Rao, 2000).

Trianthema portulacastrum L. is a serious weed worldwide (Balyan and Bhan, 1986). It has become a noxious weed due to competition for yields in many crops like *Pennisetum glaucum* L. (millet), Sorghum bicolor L. (sorghum), Zea mays L. (maize), Triticum aestivum L. (wheat), Vigna mungo L. (mash), Vigna radiata L. (mung bean), Cyamopsis tetragonoloba L. (guar) and Helianthus annuus L. (sunflower) and causing significant reduction in the yield (Nayyar et al., 2001).

T. portulacastrum have either positive or negative effects on the growth of nearby plants. Allelopathic

*Author for correspondence : E-mail: rathikaselvaraj@gmail.com

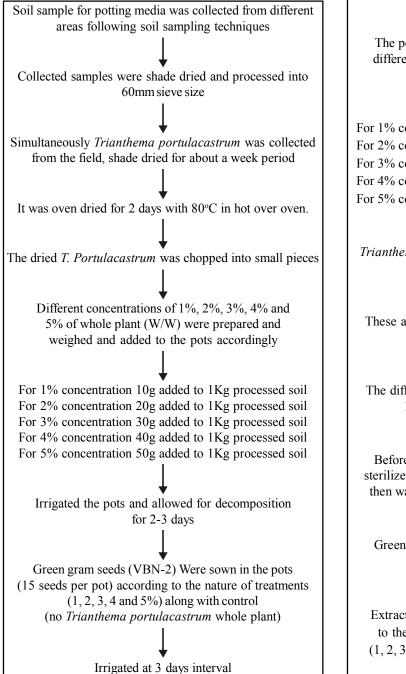
growth inhibition of crop plants owing to *T. portulacastrum* has also been reported (Sethi and Mohnot, 1988). The weeds influence the crop plants by releasing phytotoxin from their seeds, decomposing residues, leachates, exudates and volatiles (Narwal, 2004). *T. portulacasturm* possess different allelochemicals. Hussain *et al.*, (1987) reported that *Trianthema portulacastrum* contains caffeic, chlorogenic, p-hydroxybenzoic, p - coumaric and ferulic acids which may inhibit or promote seed germination of other plants. Extent of allelopathic inhibition on germination and seedling growth of crops varies from weed species (Hamayun *et al.*, 2005) and its plant parts (Economou *et al.*, 2002; Aziz *et al.*, 2008).

Hence, the present investigation was carried out with the objective of evaluating the allelopathic potential of *T. portulacastrum* on growth and development of green gram (*Vigna radiata* L.).

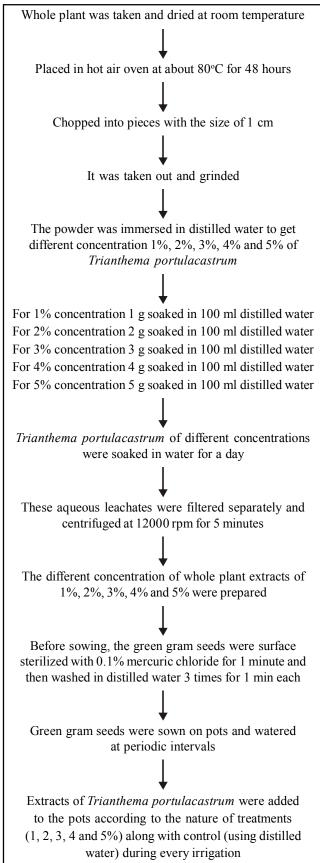
Materials and Methods

Pot culture experiment was conducted during 2017 at Anbil Dharmalingam Agricultural College and Research Institute, Thiruchirappalli to evaluate the allelopathic potential of *Trianthema portulacastrum* on growth and development of green gram. Pot culture studies were conducted in Completely Randomized Design with four replications. The treatments comprised of different concentrations of *Trianthema portulacastrum* both in whole plant and whole plant extract *viz.*, 1, 2, 3, 4 and 5 and control (no *Trianthema portulacastrum* whole plant and whole plant extract) on green gram. The variety used for the experiment was green gram VBN-2.

Procedure for identification of allelopathic effect of *T. portulacastrum* whole plant



Procedure for preparation of *Trianthema portulacastrum* whole plant extract



Observations recorded

• Germination percentage:

Germination count was recorded at 7 days after sowing (DAS). The germination percentage was calculated by using formula:

Germination % = $\frac{\text{No. of seeds germinate}}{\text{Total seeds}} \times 100$

• Growth parameters:

The growth parameters *viz.*, root and shoot length were recorded at 15 DAS using a meter scale and expresses as cm. The seedling length was calculated by using formula:

Seedling length (cm) = Root length (cm) + Shoot length (cm)

• Seedling Vigour Index (SVI)

Seedling vigour index was calculated according to the equation of Abdul-baki and Anderson, (1973).

SVI = Germination percentage × Radical length (cm)

Results and Discussion

Allelopathic potential of *Trianthema portulacastrum* on green gram

• Germination percentage:

The results revealed that *Trianthema* portulacastrum whole plant and whole plant extract significantly affected the germination of green gram (Fig. 1). The whole plant and also whole plant extract of *T. portulacastrum* decreased the germination of green gram as compared to control. There was no germination was observed in the treatment received 4 and 5% *T. portulacastrum* whole plant. The treatment of seeds with 5% *T. portulacastrum* whole plant extract registered minimum germination percentage (25%). The highest germination percentages (96% and 87% in whole plant

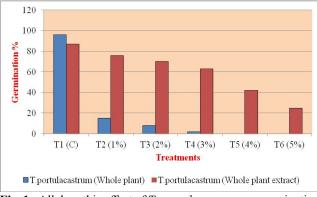


Fig. 1: Allelopathic effect of *T. portulacastrum* on germination (%) of green gram.

and whole plant extract, respectively) were recorded in control. However, there was decreasing germination percentage with the increasing concentration of *T. portulacastrum* whole plant extract. The increase in the concentration of *T. portulacastrum* whole plant and whole plant extract inhibits the seed germination of crop plants might be due to disturbance in activities of peroxidase, alpha-amylase and acid phosphates. This finding agreed with that of Alam and Islam, (2012).

Root length

The root length of green gram was significantly influenced by the whole plant as well as whole plant extract of *Trianthema portulacastrum* (Table 1). The highest root length (3.5 and 3.2 cm, respectively) was recorded in control. The treatment of seeds with 5% *T. portulacastrum* whole plant extract registered minimum root length (1 cm). However, there was decreasing root length with the increasing concentration of *T. portulacastrum* whole plant extract. This might be due to the root cell division is prevented by the phenolic compounds of *T. portulacastrum* which fall in line with the findings of Avers and Goodwin, (2000). Water soluble inhibitors could be the reason of reducing the root length. This is line with the findings of Kill and Yun, (2003).

Table 1. Allelopathic effect of *T. portulacastrum* on root and shoot length (cm) of green gram.

	Root length (cm)		Shoot length (cm)	
Treatments	Whole	Whole plant	Whole	Whole plant
	plant	extract	plant	extract
T ₁ - Control	3.5	3.2	9.5	14.0
T ₂ - 1% <i>T.portulacastrum</i>	1.7	2.1	5.3	12.5
T ₃ - 2% <i>T.portulacastrum</i>	1.2	2.0	3.6	12.0
T ₄ -3% <i>T.portulacastrum</i>	0.2	1.6	2.3	11.1
T ₅ - 4% <i>T.portulacastrum</i>	-	1.3	-	9.8
T ₆ -5% <i>T.portulacastrum</i>	-	1.0	-	7.5
SEd	0.03	0.05	0.1	0.3
CD (P=0.05)	0.06	0.10	0.2	0.6

Shoot length

The shoot length of green gram was significantly influenced by the whole plant extract and whole plant of *Trianthema portulacastrum* (Table 1). The highest shoot length (11 and 17 cm in whole plant and whole plant extract of green gram, respectively) was recorded in control. The treatment of seeds with 5% *T. portulacastrum* whole plant extract registered minimum shoot length (10.2 cm) and completely no growth of green gram was observed

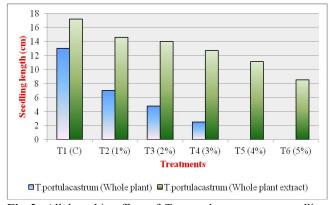


Fig. 2: Allelopathic effect of *T. portulacastrum* on seedling length (cm) of green gram.

with 4 and 5% *T. portulacastrum* whole plant. However, there was decreasing shoot length with the increasing concentration of *T. portulacastrum* whole plant extract. These results are in agreement with the findings of Bhuvaneshwari *et al.*, (2019). Cell division might have been affected, which reduce the shoot length of seedlings as allelopathic compounds are known to inhibit the functioning of gibberellin and indole acetic acid. This is accordance with the findings of Tanveer *et al.*, (2008).

Seedling length

The seedling length of green gram was significantly influenced by the whole plant and whole plant extract of *Trianthema portulacastrum* (Fig. 2). The highest seedling length 13.0 and 17.2, respectively) was recorded in control. The treatment of seeds with 5% *T. portulacastrum* whole plant extract registered minimum seedling lengths (8.5 cm). However, there was decreasing seedling length with the increasing concentration of *T. portulacastrum* whole plant extract. This is in conformity with the findings of Hussian *et al.*, (1987) and Bhuvaneshwari *et al.*, (2019).

Seedling Vigour Index (SVI)

The SVI of green gram were significantly influenced by the whole plant and whole plant extract of *Trianthema portulacastrum* (Fig. 3). The highest SVI was recorded in control. The treatment of seeds with 5% *T. portulacastrum* whole plant extract registered drastic decrease in SVI. However, there was decreasing SVI with the increasing concentration of *T. portulacastrum* whole plant extract. Pre soaking in whole plant extract of *T.portulacastrum* showed minimum germination percentage indicating the likely presence of allelochemicals which might have reduced the vigour of tested crop seeds and germination process as reported by Meihua *et al.*, (2006). These results are in accordance with the findings of Tanveer *et al.*, (2008).

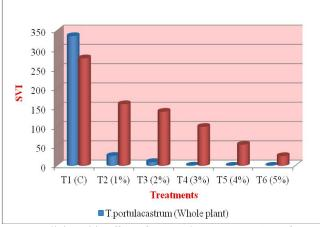


Fig. 3: Allelopathic effect of *T.portulacastrum* on SVI of green gram.

Conclusion

From this experiment, it could be concluded that the whole plant as well as whole plant extract of *Trianthema portulacastrum* suppressed the germination and seedling growth of green gram.

References

- Abdul-baki, A.A. and J.D. Anderson (1973). Vigour determination in soybean and seed multiple criteria. *Crop Science*, **13**: 630-633.
- Alam, S.M. and E.U. Islam (2012). Effect of aqueous extract of leaf, stem and root of *T.portulacastrum* L.on germination and seedling growth rice. *Pak. J. Sci. Tech.*, 1(2): 47-52.
- Avers, C.J. and R.H. Goodwin (2000). Studies on roots IV. Effects of coumarin and scopoletin on the standard root growth pattern of *Phleum pratense*. *American Journal of Botany*, 43: 612-620.
- Aziz, A., A. Tanveer, A. Ali, M. Yasin, B.H. Barbar and M.A. Nadeem (2008). Allelopathic effect of cleavers (*Galium aparine*) on germination and early growth of wheat. *Allelopathy J.*, 22: 25-34.
- Balyan, R.S. and V.M. Bhan (1986). Emergence, growth and reproduction of horse purslane (*Trianthema portulacastrum*) as influence by environmental conditions. *Weed Science*, **34:** 516-519.
- Bhuvaneshwari, K., C. Muniyappan, D. Priyadharshini, P. Sathyapriya, S. Rathika and T. Ramesh (2019). Allelopathic effect of *Parthenium hysterophorus* L. on germination and seedling growth of different field crops. *The Pharma Innovation Journal*, 8(7): 257-261.
- Economou, G, O. Tzakou, A. Gani, A. Yannitsaro and D. Bilalis (2002). Allelopathic effect of *Conyza albida*. *Ecolog.*, 17: 2021-2034.
- Hamayun, M., F. Hussian, S. Afzal and N.Ahmad (2005). Allelopathic effect of Cyperus rotundus and Echinochloa crusgalli on seed germination, plumule and radical growth in maize (Zea mays L.). Pak. J. Weed Sci. Res., 11: 81-84.

- Hussian, F., Yasmin and F. Rehman (1987). *Trianthema portulacastrum* exhibits allelopathy: In: Advances in weed Sci. Proc. Pak- Indo Weed Control Workshop, Islamabad, 325-334.
- Kill, B.S. and K.W. Yun (2008). Allelopathic effects of water extracts of *Artemesia princeps* var. Orientalis on selected plant species. *Journal of Chemical Ecology*, 18: 1993-1940.
- Meihua, M., Y. Zhang and C. Nie (2006). Allelopathy of aqueous leachates of *T.portulacastrum* and banyard grass. In: Proceedings of 4th World Congress on Allelopathy, 152-153.

Narwal, S.S. (2004). Allelopathy in crop production, Scientific

publishers, Jodhpur, India, 326-332.

- Rao, P.B. (2000). Allelopathic effects with particular reference to weeds and growth and yield of crop. In: Advance in crop physiology relation to crop production (ed. R.D. Mishra), 23-31.
- Sethi, A. and K. Mohnot (1988). Allelopathic influence of leaf extracts of *Trianthema portulacastrum* on germination and growth of moth bean. J. Current Biosci., 5(1): 61-63.
- Tanveer, A., M. Tahir, M.A. Nadeem, M. Younis and A. Aziz (2008). Allelopathic effects of *Xanthimum strumarium* L. on seed germination and seedling growth crops. *Allelopathy. J.*, 21(2): 317-328.